

Specification

Tube Fan D241P-006KH-4







General Information

Item

Product type	Tube fan with integrated electronic motor driver	
Part no.	D241P-006KH-4 D243P-006KH-4 with flange at outlet (option) D244P-006KH-4 with flange at inlet (option)	
Customer	N/A	
Project no.	N/A	
Modification	Standard product	

Description

In contrast to the Flat Fans, the Micronel Tube Fans offer increased pressure performance while still maintaining a high volume flow. They all feature extremely quiet and efficient operation while offering extreme reliability and life expectancy.







Features

- Static pressure 2.82 hPa, freeflow 120 l/min
- 6 V_{DC} brushless DC-motor
- Speed control and tacho frequency signal
- Small dimensions through slim design
- Options for mounting flange with holes



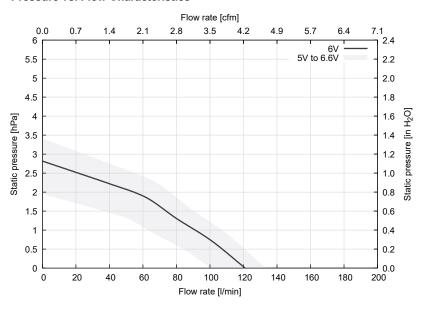
General Conditions

Unless otherwise stated all data are measured at nominal voltage and are valid at 20 °C ambient temperature and 1.2 kg/m³ standard air density. Values listed are nominal and can vary depending on the installation conditions and due to component tolerances. Test setup according to ISO 5801 with standardized inlet and outlet chambers. Tolerances based on specified speed data according to ISO 13348, grade 4: pressure +/-10 %, power +16 %. Tolerances based on constant voltage: speed +/-10 %, pressure +/-21 %, power +33 %. For continuous blower operation please refer to specified maximum ratings. Performance data outside normal operating range plotted for information only.

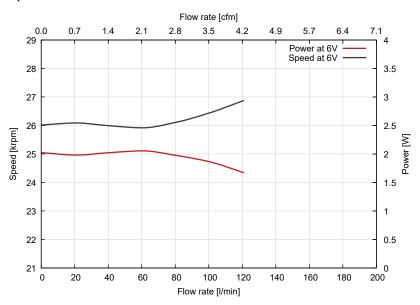


Performance

Pressure vs. Flow Characteristics



Speed and Power vs. Flow Characteristics



Shut-Off in Pressure Operation (Zero Flow Rate)	Unit	Value	
Static pressure	[hPa]	2.82	
Power consumption	[W]	2.03	
Speed	[rpm]	26020	
Free-Air (Zero Static Pressure)			
Flow rate	[l/min]	120	
Power consumption	[W]	1.68	
Speed	[rpm]	26910	



Technical Data

Electrical	Unit	Value
Nominal supply voltage	$[V_{DC}]$	6
Supply voltage range	[V _{DC}]	5 to 6.6
Minimum power supply current ⁽¹⁾	[mA]	400
Maximum start-up time	[s]	2.5
Maximum ripple voltage	[%]	5
Maximum Ratings for Continuous Operation		
Minimum flow rate	[l/min]	N/A
Maximum speed	[rpm]	N/A
Maximum acceleration	[rpm/ms]	N/A
Maximum power consumption	[W]	N/A
Maximum housing surface temperature	[°C]	N/A
Maximum NTC temperature	[°C]	N/A
Environmental		
Ambient temperature (operating)	[°C]	0 to 65
Ambient temperature (storage)	[°C]	0 to 65
Relative humidity (non-condensing)	[%RH]	10 to 85
Ingress protection (EN60529)		IP40
Maximum oxygen concentration ⁽²⁾	[%]	21%
Motor		
Type		Brushless direct current motor
Winding insulation class		H, 180 °C
NTC type		N/A
Lifetime		
L10 at 25 °C ambient temperature ⁽³⁾	[h]	20 000
Acoustics		
Sound pressure level ⁽⁴⁾	[dB(A)]	58.5
Leak Tightness		
Maximum leak flow rate	[l/min]	N/A
Mechanical		
Blower weight	[g]	16

⁽¹⁾ Recommended minimum continuous power supply current for proper start-up behavior at nominal voltage. This is an indicative value. Power supply dimensioning, wiring, safety, setup and validation is the customer's responsibility.

⁽²⁾ Micronel fans are designed for various levels of oxygen compatibility. Further information available on request.


⁽³⁾ Accelerated aging test at 45 °C ambient temperature, operation cycle 11.5 h ON, 0.5 h OFF, normal cleanliness according to ISO 281. Temperature dependency of lifetime according to IPC-9591: factor 1.5 per 10 °C.

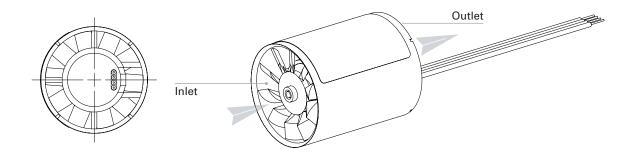
 $^{^{(4)}}$ Measured at distance of 1 meter from inlet, with open inlet and outlet.



Drawings

Dimensions in mm





Orientations

Direction of rotation	Clockwise (view on inlet)
Mounting position	Any direction

Materials

Components	Material	
Fan housing	Polyphenylenoxide (PPO)	
	Flammability: UL 94V-1	
Impeller	Polyphenylenoxide (PPO)	
•	Flammability: UL 94V-1	
Hub	-	
Motor housing	-	
Label	Plastic (26 x 26 mm)	
	Flammability: UL 969	
Connector	-	
Crimp terminal	-	
Lead wire	Silicone insulated cable	
	Flammability: UL 3239	

4



Identification

Label



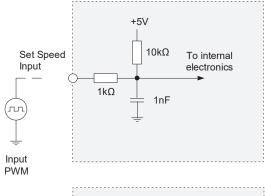
Blower Pinout

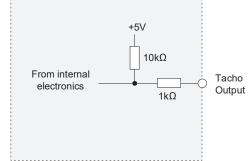
Pin	Color	Description	AWG
-	Red	V _{cc}	28
-	Black	GND	28
-	Yellow	Tachometer output	28
-	Green	Set speed input	28

Electronic Functions

Integrated Electronic Motor Driver

Туре	Sensorless brushless direct current motor driver
Features	 Integrated speed control (PWM)
	 Tachometer frequency signal
	 Locked rotor protection
	No polarity protection





Speed Control Input

The blower speed can be controlled by PWM. See "Set Speed Input" table for further details.

Tachometer Output

Tachometer frequency:

1 pulse per revolution

n = 60 • f

n Rotation speed [rpm]

f Tacho frequency [Hz]



Electronic Functions

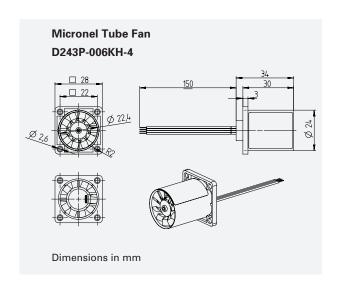
Set Speed Input PWM [%]Operation ModeSet speed not connectedFan speed at 100 %0.0Stop0.1 to 9.0Not defined, fan might run or stop10.0Minimum start-up10.0 to 100.0 (after start-up)Fan speed depending on duty cycle

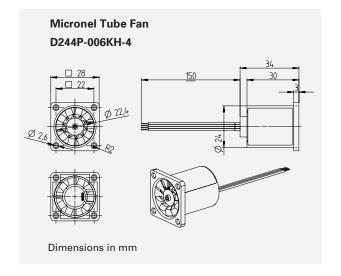
Frequency 15 kHz - 25 kHz; (TYP 20 kHz)

Options for Mounting

Product no. with options	Flange Inlet	Flange Outlet	
Micronel Tube Fan D241P-006KH-4			
Micronel Tube Fan D243P-006KH-4*		•	
Micronel Tube Fan D244P-006KH-4*	•		

^{*} The drawings show versions of flange.







Handle in power-off conditions only! Read operating manual!



Please see separate accessories list or contact Micronel Sales for a full list of options and accessories.